

# Manual de instalação VPN Android

## Instalação:

Deverá instalar a aplicação *OpenVPN* através da *Google Store*.

*Image not found or type unknown*






Image not found or type unknown



## Configuração e Execução:


Para a sua configuração, deverá baixar o ficheiro [IT.ovpn](https://www.ovpn.com/). De seguida ir a “**OVPN Profile**”.

Image not found or type unknown




Ir ao diretório do ficheiro, selecciona-lo e fazer “**Import**”.

Image not found or type unknown



Para finalizar, terá que inserir as credencias obtidas pelo gabinete de Gestão da Rede Informática e fazer “**ADD**”.

Image not found or type unknown



---

Revision #2

Created 3 June 2022 11:22:15 by Rafael Ribeiro

Updated 9 June 2022 13:51:03 by Rafael Ribeiro